### RUTGERS

Camden

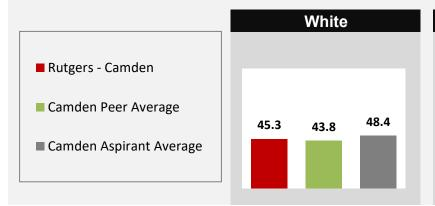
Newark

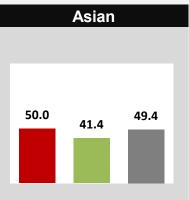
**New Brunswick** 

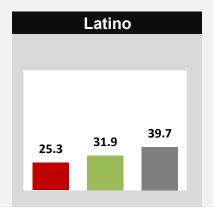
Back to Dashboard Menu

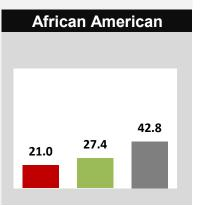
RUTGERS UNIVERSITY AND PEER INSTITUTIONS
4-YEAR GRADUATION RATES\*
BACHELORS OR EQUIVALENT
FIRST-TIME, FULL-TIME DEGREE-SEEKING STUDENTS
FALL 2014 ENTERING COHORT

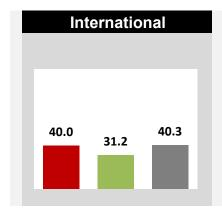
### **CAMDEN**

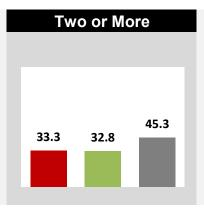


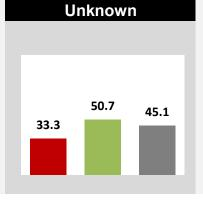


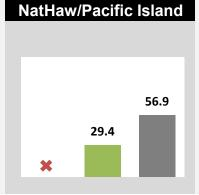


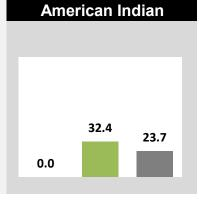












\*No students in cohort.

\*GRS Graduation Rates are based on an adjusted cohort and may not match other graduation rate reporting. Source: Graduation Rate Survey (GRS), Integrated Postsecondary Education Data System (IPEDS)

# RUTGERS

Camden

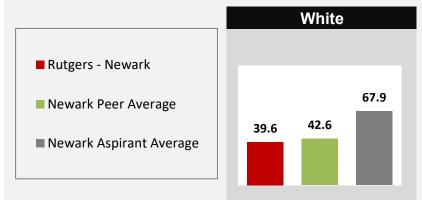
Newark

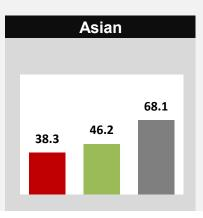
**New Brunswick** 

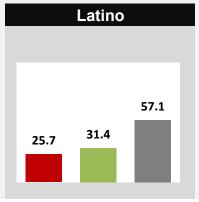
Back to Dashboard Menu

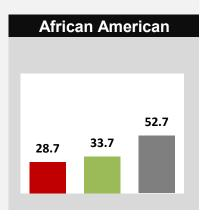
RUTGERS UNIVERSITY AND PEER INSTITUTIONS
4-YEAR GRADUATION RATES\*
BACHELORS OR EQUIVALENT
FIRST-TIME, FULL-TIME DEGREE-SEEKING STUDENTS
FALL 2014 ENTERING COHORT

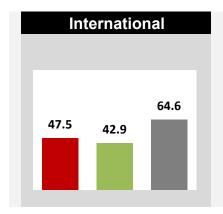
### **NEWARK**

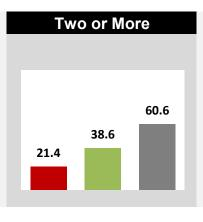


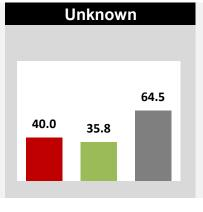


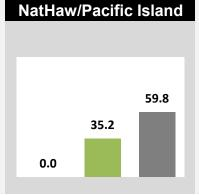


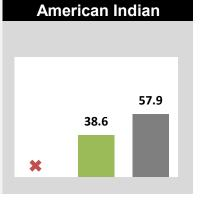












\*GRS Graduation Rates are based on an adjusted cohort and may not match other graduation rate reporting. Source: Graduation Rate Survey (GRS), Integrated Postsecondary Education Data System (IPEDS)

<sup>■</sup> No students in cohort.

## **RUTGERS**

Camden

Newark

**New Brunswick** 

Back to Dashboard Menu

RUTGERS UNIVERSITY AND PEER INSTITUTIONS
4-YEAR GRADUATION RATES\*
BACHELORS OR EQUIVALENT
FIRST-TIME, FULL-TIME DEGREE-SEEKING STUDENTS
FALL 2014 ENTERING COHORT

#### **NEW BRUNSWICK**

